UDC 669.017 + 620.186.4

IMPROVING THE QUALITY CONDITION OF THE STRUCTURE OF WELDED JOINTS MADE OF ROTOR STEEL

V.V. Dmytryk¹, V.Yu. Skulsky², I.V. Kasyanenko¹, O.V. Vavilov³, O.G. Kantor³

¹National Technical University "Kharkiv Polytechnic Institute", Kharkiv, Ukraine;

²E.O. Paton Electric Welding Institute of the NAS of Ukraine, Kiev, Ukraine;

³JSC "Ukrainian Energy Machines", Kharkiv, Ukraine

E-mail: igorkasyanen@gmail.com, tel. +38(096)182-43-14

The solution to the problem of increasing the reliability and service life of the welded joint of the rotor involved obtaining its original structure with improved quality characteristics. Obtaining was achieved by improving the technology of automatic welding. This improvement was based on the performing the welding process on the optimized parameters of the mode, which provided the appropriate temperature regime of the one-piece connection that is made. Thus, the welding heat provided the formation of the original structure with higher quality characteristics in comparison with a similar structure obtained by the normal mode of welding. It was found that austenitic grains in the structure of the heat affected zone of the welded joint, which is heated above A_{C3} , are smaller in size compared to similar grains in the structure of the standard technology. Accordingly, the new decay products of austenite in the area of heat affected zone, which is heated to the temperature range $A_{C1} - A_{C3}$, were sorbitol and troostite. Thus, the proposed mode of automatic welding has increased reliability and increased by 10...15% of the life of the rotor.

INTRODUCTION

The problem of increasing the reliability of NPP turbine rotors, in connection with the increase in power of power units is becoming increasingly important. Welded turbine rotors are made of high-quality steel 25X2NMFA (TU 108-995-81), which consists of 0.23–0.27 C; 0.17–0.35 Si; 0.40–0.70 Mn; 1.80–2.20 Cr; 0.40–0.60 Mo; V \leq 0.05 (by calculation); 1.30–1.60 Ni; C \leq 0.25; S \leq 0.015; P \leq 0.015. Steel 25H2NMFA is used for production of forged preparations for welded rotors of turbines K-1000-60-1500 and their modifications (K-1000-60-1500-2, etc.). The structure of the specified steel represented the released lower bainite, Fig. 1.




Fig. 1. The structure of the base metal of welded joints of steel 25H2NMFA. ×400

The critical points of the induced steel A_{C1} – 715 °C and A_{C3} – 785 °C. Welded joints of rotors according to regulatory requirements are subject to individual definition of mechanical properties with use of special methods of control.

High and medium pressure rotors, such as the K-1000-60 / 1500 rotor, operate at a certain high temperature and are the most responsible component of turbines. Therefore, increasing the reliability and resource,

according to the growing requirements, necessitates improving the performance of the welded rotor.

The performance characteristics of the metal of the welded joint of the rotor from the induced steel largely depend on the stability of him structural state. Therefore, improving the quality of the original structure of welded joints is an urgent problem. It should be noted that for chemically and structurally similar welded joints made of 15X2MFA and 15X2NMFA steels, the problem of obtaining their original, better structure is also extremely important. These steels are used for the manufacture of reactor bodies WWER-440 and WWER-1000.

The aim of the work is to obtain a welded connection of the rotor from steel 25H2NMFA with improved quality of its initial structure.

FORMULATION OF THE PROBLEM

For research, a model of the welded joint of the rotor was specially made, which in size and shape corresponded to the actual welded connection of the rotor. This model was obtained from steel of the same chemical composition as the rotor itself, and also subjected to the same heat treatment. Welding of the prototype of the rotor was performed in an optimized mode, the parameters of which were determined by modeling the welding heat of the joint being manufactured [1, 2]. The modeling involved solving the thermal problem under Navier-Stokes and Fourier conditions, which provided the appropriate accuracy in determining the temperature regime in the metal of the welded rotor joint. Thus obtained welded joints with improved quality characteristics of its original structure.

The process of automatic welding involved pre- and associated heating of 300...350 °C, as well as a certain cooling rate of the obtained connection. Specially developed equipment was used for welding, as well as

welding wire SV-HN2GMY and flux AN-17m. Brewing of slit processing of edges, Fig. 2 was performed using an automatic electrode movement control system relative to the bottom and edges of the slit construction. The construction was filled with layers that were two rollers.



Fig. 2. Microstructure of the metal of the welded joint of the rotor made of steel 25H2NMFA. ×11

Metallographic studies were performed on sections of samples of the respective zones, cut along the cross section of the welded joint of the rotor, Fig. 3. The working surface of the samples was subjected to etching in a 20% aqueous solution of ammonium persulfate. Thus, the structure of the areas of heat affected zone (HAZ), Fig. 4, where the structural transformations took place, acquired a significant contrast, which is important for its study. Optical microscopes MMO-1600 and MBS-7, as well as electron microscope JEOL-7100E were used to study the structural state, second phases and morphology of defects and non-metallic inclusions. Mechanical properties were determined according to regulatory requirements.

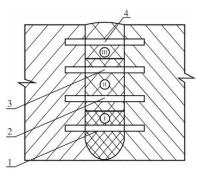


Fig. 3. Scheme of cutting samples (1-4) to study the structure of the welded joint. I-III- welding zones: I- lower, II- middle, III- upper

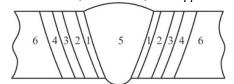


Fig. 4. The scheme of sites HAZ of welded connection of a rotor: 1 – fusion section; 2 – overheating; 3 – normalization; 4 – incomplete recrystallization; 5 – weld metal; 6 – the base metal, which has not undergone structural changes from welding heat

RESULTS AND DISCUSSION

Automatic welding of the standard rotor sample was performed at the modes recommended by the regulatory documentation [3, 4]. At the same time, automatic welding of the prototype was performed on optimized modes [1, 2]. In this way, the quality of the initial structural-phase state of the weld metal was improved It is taken into account that the reliability of the welded joints of the rotors largely depends on their initial structural inhomogeneity, as well as the presence of structures that can be conditionally attributed to the rejection. For example: relatively large austenitic grains in the areas of fusion, overheating and normalization of HAZ of the welded joint; new decomposition products of austenite in the form of recrystallized perlite in the area of incomplete recrystallization.

Large-scale austenitic grains (grain number 6–8, DSTU 8972:2019) are formed during welding on standard modes [3–5] in the areas of fusion, overheating and normalization of the thermal influence zone, which are heated to $T_L - A_{C3}$ temperatures. Their value depends on the exposure in the above temperature range. In the works of I.A. Borisov [5] made a significant contribution to solving this problem. Peculiarities of austenitic grains growth have been studied [5–8]. However, the task of preventing the formation of large austenitic grains in the metal structure of the welded joints of this steel has remained unsolved.

Austenitic grains in the weld metal have a significant effect on the formation of its original microstructure and significantly affect the mechanical properties and damage to the welded rotor joint during its operation. Increasing the holding time of welded joints to 130 h when they are released (600 °C) does not completely eliminate the ability of large austenitic grains to contribute to the damage of the metal of welded joints. That is why it is advisable to reduce the size of the austenitic grains in areas of heat affected zone, the metal of which during welding is heated to temperatures above A_{C3} . The level of welding heating and the corresponding holding time in the areas of fusion, overheating and normalization of the zone of thermal influence of the welded joint differs significantly, which leads to a separate consideration of the conditions for the formation of their austenitic structure.

Taking into account the results of research [5–7], the above problem was solved by optimizing the parameters of the welding mode of the rotor joint being manufactured. The optimization of parameters was provided by modeling of welding heating of a rotor [1, 2].

By modeling, the temperature regime of the welding process was established, which ensured the production of welded joints with high quality characteristics of their initial structure, Figs. 5, 6. The places were identified in the weld metal and in the areas of HAZ, where reject structures can be formed, as well as structures that can be conditionally attributed to reject. For example: large austenitic grains in the areas of fusion. overheating and

normalization of HAZ; new decay products of austenite in the form of globular zed perlite in the area of incomplete recrystallization. It was found that these structures are mainly formed in the central part of the welded joint (see Fig. 3, samples 2–3). It was found that the simulation of welding heating can prevent the appearance of structures, both rejecting and those that can be classified as rejecting. The dependence of the size of the austenitic grain on the level of temperature and the residence time of the metal in the areas of the zone of thermal influence in the temperature range of higher A_{C3} was revealed. The number of austenitic grains in the relevant areas of HAZ of the experimental sample was 10...12.

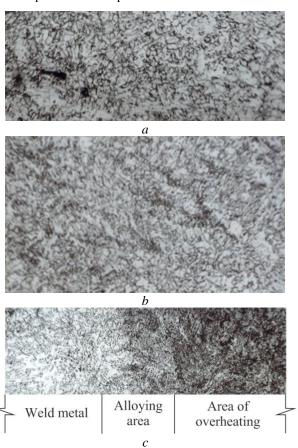


Fig. 5. The structure of the weld metal of the welded joint, see Fig. 3:

a – sample 1; b – sample 2; c – sample 3. \times 400

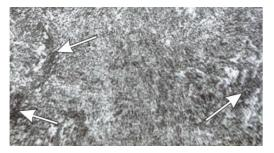


Fig. 6. The structure of the site of incomplete recrystallization of HAZ (see Fig. 3, sample 3). × 400. New decay products of austenite are indicated by arrows

Consider the areas of HAZ welded sample made on the optimized parameters of the welding mode. The fusion section (size about 0.10...0.15 mm) is heated to the temperature range $T_L - T_S$. The grain size of austenite in this area in comparison with the grain size of the areas of overheating and normalization is larger and was mainly number 6. In the area of overheating, the width of which is about 1.3...1.9 mm, which is heated to the temperature range T_S (upper limit) – 1150 °C (close, lower limit), the grain score corresponded to the 7th number. In the normalization section, which has a width of approximately 1.2...1.7 mm and is heated to a temperature range of 1150 °C (near, upper limit) and A_3 – lower, the grain numbers were 8-9 numbers, which is close to the original steel grain sizes. Thus, by using the optimized parameters of the automatic welding mode, a welded connection of the rotor with a smaller austenitic grains were obtained.

In the area of incomplete recrystallization, the metal of which is heated during welding in the temperature range $A_{C1} - A_{C3}$, new decay products of austenite are formed in the form of troostite or sorbitol, Fig. 6. In contrast to the welding in normal conditions, new decay products of austenite are formed in the form of perlite. The structure of perlite in the area of incomplete recrystallization of HAZ can be considered as defective. It is the presence of perlite that accelerates the damage of the metal in this area. Note that tempering (600 °C, duration 130 h) also helps to improve the properties of welded joints.

In general, in the areas of HAZ, which are heated above A_{C3} , thermal conditions ensure the formation of granular perlite. Tempering after welding promotes the further formation of bainite as granular. Gives it a round shape.

It was confirmed [7] that austenite in the metal of the fusion sites overheating and normalization of HAZ at a temperature of $380...420\,^{\circ}\text{C}$ does not completely decompose. This feature indicates the presence of α -phase formation in part by martensitic kinetics. Residual austenite (5–7%) is converted into a ferritic-carbide mixture during tempering. By optimizing the welding heat of the manufactured joints, conditions were created to obtain less residual austenite (2...4%). This makes it possible to prevent the formation of martensite and significantly reduce the presence of residual austenite.

When welding using optimized mode parameters, welded joints were obtained, the hardness of which, in contrast to the hardness indicators [7] differs slightly, Fig. 7, 8.

Hardness indicators confirmed the absence of defective structures or structures in the weld metal that can be conditionally classified as defective.

Indicators of impact strength obtained by advanced technology of welded joints, compared with similar indicators of standard technology samples, increased by 10...15% and amounted to, Tables 1–4.

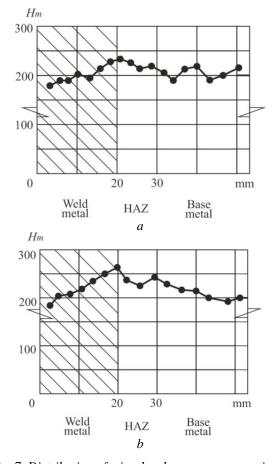
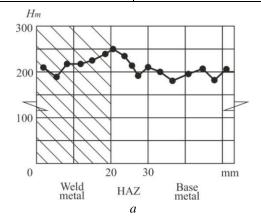


Fig. 7. Distribution of microhardness on cross section of welded connection, see Fig. 3:

a – sample 1; b – sample 2

Table 1
Impact strength of samples with V-shaped notch on the weld metal

Sample number	KCV index, J/cm ²
Sample 1	159
Sample 2	142
Sample 3	145
Sample 4	147



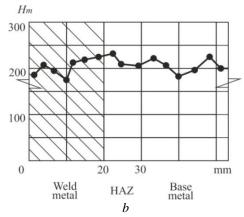


Fig. 8. Distribution of microhardness on cross section of welded connection, see Fig. 3: a – sample 3; b – sample 4

Table 2 Impact strength of samples with a V-shaped notch in the area of fusion of HAZ

urea or radion or rin in	
Sample number	KCV index, J / cm ²
Sample 1	121
Sample 2	119
Sample 3	115
Sample 4	118

Table 3 Impact strength of samples with a V-shaped notch in the area of overheating HAZ

urea or overmeaning riving	
Sample number	KCV index, J / cm ²
Sample 1	177
Sample 2	170
Sample 3	184
Sample 4	186

Table 4
Impact strength of samples with V-shaped notch in the area of incomplete recrystallization of HAZ

Sample number	KCV index, J / cm ²
Sample 1	123
Sample 2	114
Sample 3	126
Sample 4	132

Thus, the problem of obtaining a welded joint of the rotor made of 25H2NMFA steel with improved quality characteristics of its initial structure was solved by introducing automatic flux welding on optimized mode parameters.

CONCLUSIONS

1. It is determined that the optimization of welding heating of the manufactured rotor, reduces the size of austenitic grains in the areas of fusion, overheating and normalization of HAZ, which improves the mechanical properties of welded joints. It was found that in the area of incomplete recrystallization of HAZ with the use of optimal welding heating, new decay products of austenite in the form of sorbitol or troostite are formed.

- 2. It has been justified that optimization of thermal conditions for obtaining integral welded joints ensured the reduction of structural inhomogeneity in the areas of the thermal impact zone, which improves the mechanical properties of the metal of welded joints.
- 3. It is determined that in areas of fusion, overheating and normalization of HAZ welded joints made of steel 25H2NMFA forms granular bainite with a small amount of residual austenite (about 2...4%), which during tempering turns into a ferrite-carbide mixture, which has no noticeable effect on the mechanical properties.

REFERENCES

- 1. V.V. Dmytryk, V.I. Kalinichenko. Numerical solutions of problems of the theory of electric arc welding on the basis of Galerkin's scheme // Reports of the National Academy of Sciences of Ukraine. 2002, N 5, p. 101-108.
- 2. O.K. Morachkovsky, V.V. Dmytryk, O.P. Usatiy, B.P. Zaitsev, V.Yu. Skulsky, M.M. Grishin, Yu.G. Pashchenko, O.G. Cantor, O.W. Konovalenko. *Creation of rotors of high-power turbines:* Monograph. Kharkiv: FOP Panov A.M., 2018, 225 p.

- 3. Rules and norms in nuclear energy PNAEG-7-030-91 "Unified methods of control of basic materials (semifinished products), welded joints and surfacing equipment and pipelines of nuclear power plants", 1999, 37 p.
- 4. Equipment and pipelines of nuclear power plants. Welded joints and surfacing. Control rules. PNAEG-7-010-89. Changes №1 dated 01.09.2000. Gosatomnadzor of Russia, 97 p.
- 5. I.A. Borisov. Influence of overheating on the texture and grain of rotor steel // *Metallurgy and heat treatment of metals*. 2010, N 7, p. 3-9.
- 6. S.I. Herman, N.E. Levenberg, E.M. Netesa. The structure of the zone of thermal influence of welded joints in steel 24H2NMFA // Metallurgy and heat treatment of metals. 1977, N 12, p. 47-48.
- 7. A.C. Akritov, V.V. Altukhov, D.P. Antonets. Kinetics of austenite transformation into 14HG2MTR steel during welding thermal cycle // Welding production. 1986, N 10, p. 23–25.
- 8. I.A. Borisov. Influence of the duration of high tempering on the texture and grain of superheated rotor steel // Metallurgy and heat treatment of metals. 2013, N 3, p. 3-9.

Article received 10.02.2022

ПІДВИЩЕННЯ ЯКІСНОГО СТАНУ СТРУКТУРИ ЗВАРНИХ З'ЄДНАНЬ ІЗ РОТОРНОЇ СТАЛІ

В.В. Дмитрик, В.Ю. Скульський, І.В. Касьяненко, О.В. Вавілов, О.Г. Кантор

Вирішення проблеми підвищення надійності і терміну напрацювання зварного з'єднання ротора передбачало отримання його вихідної структури з покращеними якісними характеристиками. Отримання досягали шляхом удосконалення технології автоматичного зварювання. Таке удосконалення грунтувалося на виконанні процесу зварювання на оптимізованих параметрах режиму, що забезпечило відповідний температурний режим нероз'ємного з'єднання, яке виготовляється. Таким чином зварювальне нагрівання забезпечило формування вихідної структури з більш високими якісними характеристиками в порівнянні з аналогічною структурою, отриманою за штатним режимом зварювання. Встановили, що аустенітні зерна в структурі зони термічного впливу зварного з'єднання, яка нагрівається вище $A_{\rm C3}$, є меншими за розмірами в порівнянні з аналогічними зернами структури штатної технології. Відповідно нові продукти розпаду аустеніту на ділянці зони термічного впливу, що нагрівається в область температур $A_{\rm C1}-A_{\rm C3}$, являли собою сорбіт і троостит. Таким чином, запропонований режим автоматичного зварювання забезпечив підвищення надійності і збільшення на 10...15% терміну напрацювання ротора.

ПОВЫШЕНИЕ КАЧЕСТВЕННОГО СОСТОЯНИЯ СТРУКТУРЫ СВАРНЫХ СОЕДИНЕНИЙ ИЗ РОТОРНОЙ СТАЛИ

В.В. Дмитрик, В.Ю. Скульский, И.В. Касьяненко, А.В. Вавилов, А.Г. Кантор

Решение проблемы повышения надежности и срока наработки сварного соединения ротора предполагало получение его исходной структуры с улучшенными качественными характеристиками. Получение достигали путем усовершенствования технологии автоматической сварки. Такое усовершенствование основывалось на выполнении процесса сварки на оптимизированных параметрах режима, что обеспечило соответствующий температурный режим изготавливаемого неразъемного соединения. Таким образом, сварочный нагрев обеспечил формирование исходной структуры с более высокими качественными характеристиками по сравнению с аналогичной структурой, полученной по штатному режиму сварки. Установили, что аустенитные зерна в структуре зоны термического влияния сварного соединения, которая нагревается выше $A_{\rm C3}$, меньшие по размерам, чем аналогичные зерна структуры штатной технологии. Соответственно новые продукты распада аустенита на участке зоны термического воздействия, нагреваемого в область температур $A_{\rm C1}$ — $A_{\rm C3}$, представляли собой сорбит и троостит. Таким образом, предложенный режим автоматической сварки обеспечил повышение надежности и увеличение на 10...15% срока наработки ротора.