DIGITAL HEALTH SYSTEMS: SMART-SYSTEM FOR REMOTE SUPPORT OF HYBRID E-REHABILITATION SERVICES AND ACTIVITIES

Oleksandr Palagin, Kyrylo Malakhov, Vitalii Velychko, Tetiana Semykopna, Oleksandr Shchurov

The top-priority challenges were faced by the medical rehabilitation system in Ukraine. Particularly important tasks include, first of all, the rehabilitation of patients who have recovered from COVID-19 disease and people with Combat stress reaction. This fact is well understood both by the society and the leadership of the Ministry of Health of Ukraine, which is creating a special working group on this problem. Ukraine has a system of medical and prophylactic institutions designed for psychological and physical rehabilitation of military personnel; these use modern rehabilitation technologies. However, long-term rehabilitation in such centers is not available to everyone. Therefore, the use of telerehabilitation technology for patients with post-traumatic stress disorder and similar disorders in combination with a means of objective control of the functional state is extremely important. One of the most effective solutions in medical therapist – Patient – Multidisciplinary team" system, including the statistical processing of large volumes of data. Therefore, along with the traditional means of rehabilitation, as part of the "Transdisciplinary intelligent information and analytical system for the rehabilitation processes support in a pandemic (TISP)" in this paper, we introduce and define: the revised and completed basic concepts of the hybrid e-rehabilitation services and activities; and the methodological foundations for the use of services (UkrVectōrēs and vHealth) of the remote Patient / Person- centered foundations for the use of services of the Smart-system has been developed.

Keywords: Hybrid e-rehabilitation medicine, Smart-system, Rehabilitation, Telerehabilitation, Transdisciplinary intelligent information and analytical system for the rehabilitation processes support in a pandemic (TISP), UkrVectores, vHealth, Ontology engineering, Transdisciplinary research.

Першочергові виклики постали перед системою охорони здоров'я та медичної реабілітації в Україні. До особливо важливих завдань відноситься, у першу чергу, реабілітація хворих, які одужали від COVID-19 та людей з бойовою психічною травмою. Цей факт добре усвідомлюється, як суспільством, так і керівництвом МОЗ України, яке наразі створює спеціальну робочу групу з цієї проблеми. Україна має систему лікувально-профілактичних закладів, призначених для психологічної та фізичної реабілітації військовослужбовців, в яких використовуються сучасні технології реабілітації. Однак, довготривала реабілітація в таких центрах доступна далеко не всім. Тому, застосування технології телереабілітації хворих з посттравматичним стресовим розладом та подібними розладами, в поєднанні з засобами об'єктивного контролю функціонального стану є вкрай важливим. Одним з ефективних рішень в наданні медичної реабілітаційної допомоги є дистанційна пацієнт-центрична реабілітація – гібридна е-реабілітація, яка потребує опline-засобів теледіагностики, телеметрії і втручання з орієнтацією на можливості пацієнта, розвинутої Internet-взаємодії, інтелектуальних інформаційних технологій і сервісів, ефективних методів когнітивної пацієнта, в системи "Реабілітація" и пораб, з традиційними засобами реабілітації у складі системи Трансдисциплінарної інтелектуальної інформацій тощо. Звідси поряд з традиційними засобами реабілітації у складі системи ТІЗР з'явилася Smart-система телемедичного супроводження гібридних е-реабілітаційних заходів. Розроблено формальну модель, програмну реалізацію та методологічної засади застосування сервісів (UkrVectōrēs ta vHealth) дистанційної пацієнт-центричної Smart-системи надання медичної допомоги.

Ключові слова: Гібридна е-реабілітація, Смарт-система, Реабілітація, Телереабілітація, Трансдисциплінарна інтелектуальна інформаційно-аналітична система супроводження процесів реабілітації при пандемії (TISP), UkrVectōrēs, vHealth, Онтологічний інжиніринг, трансдисциплінарні дослідження.

Introduction

The methodology of rehabilitation measures in a pandemic has several significant features associated with the unpredictability and high rate of emergence of problems of high complexity, limited communication between the therapist and the patient, the need for high responsiveness of decision-making and their compliance, the scale of the process and the associated need to use scalable operating tools, etc. One of the most effective solutions in medical rehabilitation assistance is remote patient/personal-centered rehabilitation. It requires online monitoring tools, telemetry and interventions focused on the patient's capabilities, developed Internet interaction, intelligent information technologies, and services. Patient / Person- centered rehabilitation also needs effective methods in the "Physical therapist – Patient – Multidisciplinary team" system, statistical processing of large volumes of data, etc. Therefore, along with the traditional means of rehabilitation, as part of the "Transdisciplinary intelligent information and analytical system for the rehabilitation processes support in a pandemic (TISP)" [1] the Smart-system for remote support of hybrid e-rehabilitation services and activities (Smart-system) was developed. Combined with intelligent remote biofeedback [2] devices and effective miniature remote monitoring, telemetry, and recovery devices (embedded systems and wearable devices) [3], such systems hold great promise, as evidenced by worldwide experience as well. That research would not have been possible without the financial support of the National Research Foundation of Ukraine (NRFU) [4]. The project

© О.В. Палагін, В.В. Величко, К.С. Малахов, Т.В. Семикопна, О.С. Щуров, 2022 ISSN 1727-4907. Проблеми програмування. 2022. № 3-4. Спеціальний випуск "Transdisciplinary intelligent information and analytical system for the rehabilitation processes support in a pandemic (TISP)" won the competition "Science for Human and Social Security" and received grant funding in 2020 - 2021.

The objective of the research described herein is to develop a formal model, software implementation, and the methodological foundations for the use of services of the remote Patient / Person-centered Smart-system for providing medical rehabilitation assistance to patients in a pandemic (i.e., the novel coronavirus disease COVID-19).

Smart-system for remote support of hybrid e-rehabilitation services and activities [5–7] is a complex, integrated, patient / person-centered information subsystem of TISP for the provision of medical care, solving various clinical, organizational, and research tasks in the field of rehabilitation medicine: consultations; remote observation and support of rehabilitation processes and activities; classification, forecasting, and knowledge extraction; research and review of the new domain areas; use of remote communication technologies; elements of artificial intelligence, in particular, ontology engineering [8–12], machine learning [13] and transdisciplinary research [14].

Digital health, Telehealth, Telemedicine: current definitions and trends

Digital health helps ensure patients receive optimal and timely healthcare by connecting them to needed services through telecommunication, remote patient monitoring (RPM), store-and-forward technologies, and mobile health (mHealth). Digital health promotes healthcare access, improves care, and offers patients a level of convenience difficult to obtain with in-person care. A 2018 rapid review by [15] shows Digital health interventions for certain conditions are equally effective as in-person care. As a result of the COVID-19 pandemic, the majority of hospitals worldwide now use elements of Digital health to connect with patients and practitioners who are not onsite. Despite recent policy changes, many barriers remain that hinder the widespread and successful adoption of dHealth technologies.

Variations in Digital health, telehealth definitions and using two distinctly different terms interchangeably [16] (i.e., "telehealth" and "telemedicine") makes it challenging to understand which is the appropriate term and definition. The many definitions for telehealth and telemedicine may create confusion for healthcare professionals when providing telehealth. The various definitions may also increase confusion among state and national legislators when writing laws and policies that govern telehealth. The differences in how telehealth is defined may lead to variations in telehealth reimbursement policies worldwide or at the national level.

Historically, the term "telemedicine" was used to describe the subject of medicine at a distance. The term "telehealth" gained popularity in the 1990s [17]. In 2005, a US federal subcommittee identified both telemedicine and telehealth as key resources to advance patient care [17]. The number of terms used in the field has continued to expand. The need to accurately define emerging terms is timely given the increase in telehealth visits due to the COVID-19 pandemic [18]. Most organizations and agencies consider the terms "telehealth" and "telemedicine" to be distinct. Those that recognize a distinction state that the term "telehealth" is the broader term and "telemedicine" is the component of "telehealth" specific to clinical care.

"Telehealth" is the most used term. The telehealth definitions most commonly refer to the delivery of healthcare at a distance through technology. Some definitions defined telehealth as being a larger umbrella that encompasses more than just direct medical care delivery. In the academic literature [15–17], "telehealth" was the term most used when describing the process of delivering healthcare across a distance. The most cited "telehealth" definitions in the academic literature were from telehealth-related organizations or U.S. federal agencies (e.g., DHHS, HRSA ATA, CMS, WHO, etc.) [19–24]. The World Health Organization WHO definition was cited most often in the academic literature. Some authors developed their own definition by combining various organizational definitions or listing multiple definitions from telehealth-related organizations [24]. The WHO definition is: "Telehealth is the delivery of health care services, where patients and providers are separated by distance."

The term *"Telemedicine"* is the second most used term in the source data and has often been defined as a subset of telehealth. For example, Health Resources and Services Administration HRSA [25] describes telemedicine (the term telehealth includes telemedicine services but encompasses a broader scope of remote healthcare services. Telemedicine is specific to remote clinical services, whereas telehealth may include remote non-clinical services) as being specific to clinical services under the broader umbrella of telehealth, which encompasses nonclinical aspects as components of healthcare. These services include, but are not limited to, administrative meetings, provider training, and patient education. Some organizations, however, use the terms "telemedicine" and "telehealth" interchangeably.

The term "*Virtual care*" occurred infrequently and the scope of it is unclear. The American Telemedicine Association ATA describes virtual care as follows: "Virtual care is so much more than online urgent care; it is healthcare you can access from the comfort and safety of your home. It is all four modes of care; asynchronous, chat, phone, and video visits." [26]. The expanse of what is included in the definition ranges widely from "virtual care" being synonymous with "telemedicine" to "virtual care" going beyond traditional "telehealth" to include self-management tools driven by artificial intelligence.

Digital Health. Many organizations and worldwide agencies use the term "digital health" as a synonym of the terms "telehealth" and "telemedicine;" however, some posit telehealth is under the digital health umbrella. For example, WHO described digital health as, "a broad category encompassing electronic health, mobile health, telehealth and health data, among others." [27]. Digital health is a broad category encompassing electronic health, mobile health, telehealth, telehealth, and health data, among others. It offers solutions that can strengthen health systems, such as bringing health services directly to people's homes and to underserved communities, helping to map outbreaks of disease, and integrating digital tools that make health care more responsive and productive.

As with the terms "telehealth" and "telemedicine," discrepancies exist on whether the term "digital health" is an umbrella term encompassing more than direct clinical care or if it is specific to the delivery of care between a clinician and a patient. For example, U.S. Centers for Disease Control and Prevention CDC blog provides a description of the applications of the term "digital health," stating that "numerous measurement technologies such as personal wearable devices, internal devices, and sensors that could be used to identify health status and help with disease diagnosis and management." [28]. The same CDC blog lists wearable devices that capture continuous patient data as technologies included under digital health but does not state that the term "digital health" encompasses the terms of "telehealth" and "telemedicine" in its scope or provide an official definition of the term [29]. Frequently, "digital health" is used as a general term that includes direct patient care visits as well as the collection of health data using wearable devices.

Terms related to telehealth, including terms such as *asynchronous, synchronous, store-and-forward, remote patient monitoring, remote physiological monitoring*, and *remote therapeutic monitoring*. There is less diversity and more congruency in these ancillary definitions than among the overarching definitions of telehealth, telemedicine, virtual care, and digital health. "*Asynchronous*" [29] refers to not happening in real-time, allowing for a more relaxed schedule, with participants accessing information in their own time during different hours and from multiple locations. In most cases, "asynchronous" is synonymous with "store-and-forward." Asynchronous, also known as store-and-forward, refers to the use of prerecorded information used to deliver services. The term "*synchronous*" [29] is stated to be the use of live technology to deliver services. *Remote Patient Monitoring* (RPM) can include peripheral medical equipment (e.g., digital stethoscopes, otoscopes, ultrasounds) to conduct a remote evaluation of the patient in addition to the traditional remote monitoring devices (e.g., glucometers, blood pressure monitors, scales) [30]. Remote physiological monitoring is sometimes used interchangeably with RPM. All sources [29, 30] consider asynchronous, store-and-forward, synchronous, and RPM to fall under the umbrella of "telehealth" and/or "telemedicine". The "*telehomecare*" and "*point-of-care*" (POC) are the new ancillary terms related to telehealth. In [29] POC describes as the remote care needed to allow people with chronic conditions, dementia, or those at high risk of falling to remain living in their own homes. The approach focuses on reacting to emergency events and raising a help response quickly.

The term "eHealth" or Electronic Health is noted to have originated in the business world when terms associated with electronic commerce (e-commerce) started being used to describe various business areas [31]. The [31] publication defines the term "eHealth" as "an emerging field in the intersection of medical informatics, public health, and business, referring to health services and information delivered or enhanced through the Internet and related technologies."

Telehealth terms are continuously evolving as the field continues to expand. The commonly used terms are "telehealth" and "telemedicine". The terms "virtual care" and "digital health" are emerging but are not as commonly used compared to telehealth and telemedicine. The term "digital health" was first used in 2017 but has become more common within the academic literature and websites since 2019. In comparison to "virtual health", the term "digital health" is currently used more often. It can be noted that during the period of this review the use of the term "telehealth" was replaced with "digital health" on the WHO's website [27]. The term "virtual care" was first presented in 2018 but is not used in a way that would make it distinct from the term "digital health." Figure 1 conceptualizes the relationship between the terms in a Venn diagram. Conceptually eHealth has been noted to be an umbrella term that includes the subtopics of mHealth, telemedicine, and electronic health records [32, 33]. However, the term eHealth is used less commonly in this umbrella context than the term "digital health." As such, the term "digital health" is considered an umbrella term above the term "telehealth" and "telemedicine."

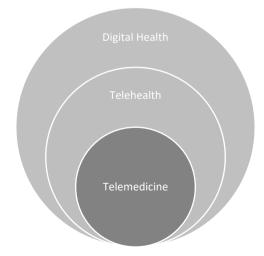


Figure 1. Conceptual Venn diagram of major terms.

Basic concepts of the Hybrid e-rehabilitation notion

The rapid development of telerehabilitation worldwide and the acquisition by this direction of medicine of transdisciplinary connections with various subject areas that go beyond the modern paradigm of e-health, led to the

emergence of the most modern type of rehabilitation medicine – Hybrid e-rehabilitation medicine. The Hybrid e-rehabilitation notion (shown in Figure 2) consists of the following fundamental methods, approaches, and technologies (revised and completed in comparison with [IJT, ujprm]):

• *Telecommunication technologies.* This means the delivery of rehabilitation services over telecommunication networks and the internet. Also, this allows patients to interact with providers remotely and can be used both to assess patients and to deliver therapy.

• *Rich Internet Applications (RIA).* These are chiefly the Hospital Information Systems (HIS). A HIS is a comprehensive, integrated information system designed to manage all aspects of a hospital's operation, such as medical, administrative, financial, and legal issues and the corresponding processing of services. Another feature of such systems is the provision of communication between patients and doctors from the multidisciplinary rehabilitation team.

• *Telemetry*. This is a set of technologies that allow remote measurement, and collection and transmission of information about performance indicators (physiological parameters) of the patient's body in real-time or store-in-forward.

• Wearable devices and Embedded systems. Wearables may be for widespread use in which case they are just a particularly small example of mobile computing. Alternatively, they may be for special purposes such as fitness trackers or medical devices. They may incorporate special sensors such as accelerometers, heart rate monitors, or on the more advanced side, electrocardiogram (ECG), blood oxygen saturation (SpO2) monitors and blood pressure monitoring devices. These functions are often bundled together in a single unit, like an activity tracker or a smartwatch like the Apple Watch Series or Samsung Galaxy Gear Sport. Devices such as these are used for physical training and monitoring overall physical health, as well as for alerting to serious medical conditions such as seizures (e.g., Empatica Embrace). Currently, other applications within healthcare are being explored, such as: forecasting changes in mood, stress, and health; measuring blood alcohol content; measuring athletic performance; long-term monitoring of patients with heart and circulatory problems that records an electrocardiogram and is self-monitoring; health risk assessment applications, including measures of frailty and risks of age-dependent diseases; and automatic documentation of care activities.

• *Biofeedback (BF)*. Biofeedback is the process of gaining greater awareness of many physiological functions of one's own body. Biofeedback [2] may be used to improve health, performance, and the physiological changes that often occur in conjunction with changes to thoughts, emotions, and behavior. Recently, technologies have aided with intentional biofeedback. Humans conduct BF naturally all the time, at varied levels of consciousness and intentionality. BF and the biofeedback loop can also be thought of as selfregulation. Some of the processes that can be controlled include brainwaves, muscle tone, skin conductance, heart rate, and pain perception. The essence of BF-method from a technical point of view is computer registration in real-time of certain physiological parameters that are not available for direct human perception (EEG, electrical resistance of the skin, the heart rate, body temperature, etc.) and their transformation into a form natural to humans. The method is based on the principle of translating information in the form of electrical physiological signals received from a human body using special sensors into feedback information in the form of images, natural messages, multimedia, games, and other forms of information and material interaction in each range of values. BF, along with other well-known methods, is included in the list of treatments officially used in medical rehabilitation in Europe, and in the United States alone, BF-methods are implemented in more than 700 clinical centers.

Intelligent virtual / personal assistants. These assistants are the software agents that can perform tasks or services for an individual based on commands or questions. Virtual assistants use natural language processing to match user text or voice input to executable commands. Many such assistants continually learn using artificial intelligence techniques including machine learning and computational linguistics with distributional semantic modeling in vector spaces [13]. Modern software agents of the class of intelligent virtual assistants can interact with each other to perform a certain class of tasks. The term "chatbot" is sometimes used to refer to virtual assistants generally or specifically accessed by online chat. Some virtual assistants are able to interpret human speech and respond via synthesized voices. In particular, within the framework of the project and the TISP system [34], a universal dialogue subsystem (UDS) was developed and implemented within the Physical Medicine and Rehabilitation (PM&R) domain area in the form of a web application and a virtual interlocutor in the "Telegram" service. The developed UDS of TISP system uses the ontology-related approach, in particular, the ontology representations of the White Book on Physical and Rehabilitation Medicine in Europe [35] WB and the International Classification of Functioning, Disability and Health (ICF; ICF, n.d.). The UDS [34] is based on the new technique which assumes the presence of several query templates with each corresponding to a special semantic type of question. Meaningful entities extracted from the user's natural language phrase are substituted into the corresponding query template. For the most suitable query template selection a tree based semantic analysis method is proposed. The method assumes that the frame is shifting through the words list of the phrase, considering on each step one or several words. These words are analyzed to match one of the conditions on the current tree position. The most matching condition determines the following position on the next level of the tree. The process proceeds until there will remain the only option of query template and all the sufficient conditions for the

corresponding semantic type are proved to be observed. Then depending on the selected query template input entities for it are taken from the given positions of the previous consideration.

Artificial Intelligence methods and applications for big data processing to knowledge extraction and solving analytical tasks [36]. For Knowledge Discovery and solving the main analytical tasks, such as classification, diagnostics, or prediction we use the method called Growing Pyramidal Network (GPN) [36]. GPN inductive training is performed on the basis of precedents sets. The result of training is a regularity in the form of a logical function. GPN belongs to the class of statistical methods. Intelligence information search is based on predictive models of distributional semantics. The GPN method and GPN based software has some unique features. These are: search for all possible combinations of values of objects attributes for allocating the most important combinations of attributes' values for building the model of classes of objects; guaranteed finding the most significant combinations of attributes values using the principle of minimal length of the hypothesis description (logical expression); always 100% correct classification of all objects from training set; works with data of any complexity and possibility to discover a regularity however complex it be; and automatic clustering of objects set. In a pyramidal network, the complexity of decision functions is automatically adjusted to the data from the training set, depending on the compactness of the training set. There is no need for a test set to verify the quality of the found logical regularities. In the process of using regularities, the amount of information contained in the logical regularities is counted. If it has changed, then a decision to retrain the system is made. There is high speed recognition of new objects (i.e., constant, not depending on the volume of stored information). If no exact solution found – all possible solutions (Including the decision "I do not know") is presented and ranked according to the confidence level for each. There is an available explanation mode in which there are explained grounds of the decision for each of the recognizable objects. GPN methods powered the clinical decision support subsystem of TISP.

• *Biomedical Robotics and Bionics.* The Biomedical Robotics research focus area is centered on the design, development, and evaluation of medical robotics systems and smart assistive robotic platforms that enhance the physical capabilities of both patients and clinicians via advancements in mechanical design, modeling and control, sensors and instrumentation, computing, and image processing. Core research topics in this area include medical robotics, haptic interfaces, machine learning, soft robotics, robot-assisted surgery and rehabilitation, tissue modeling, human augmentation, biomechanics, and human-robot interaction. Biomedical robotics research innately draws from several disciplines including mechanical, biomedical and electrical engineering, interactive computing, applied physiology, and materials. Key areas of application and translation include feedback-enabled robotic surgery systems, robot-assisted caregiving, macro-meso-micro-scale image-guided surgical interventions, wearable devices for occupational training and injury prevention, and neurointegrated prosthetic devices (also, mathematical modelling and computer simulation of human-exoskeleton systems with energy-efficient actuators, and computer vision and deep learning for autonomous exoskeleton control and decision making during legged locomotion).

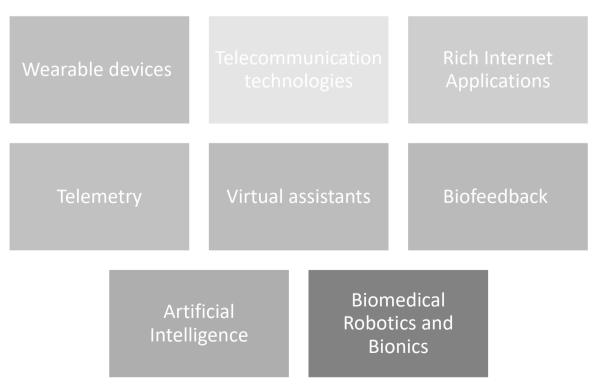


Figure 2. Fundamental Methods, Approaches and Technologies of the Hybrid E-rehabilitation Notion.

The typical representative of systems that implement the concept of the hybrid E-rehabilitation is the TISP system and, in particular, its patient / person-centered information subsystem, a Smart-system for remote support of hybrid e-rehabilitation services and activities. Consider the developed general formalization of the Smart-system.

Formalization concept of Smart-system for remote support of hybrid e-rehabilitation services and activities

The generalized formalization concept of the Smart-system for remote support of rehabilitation activities and services is represented as a three-tuple *S* using the revised formalism given in [5, 6, 11]:

$$S = \langle D, F, E \rangle \tag{1}$$

Where:

S – is the Smart-system for remote support of rehabilitation activities and services (subsystem of TISP). Processes of smart system are described analytically by means of [37].

D – is a set of web services (RIA) and desktop applications that are available for usage in the Smart-system S:

$$D = \sum_{j=1}^{k} Z_{Tj} \tag{2}$$

Where:

 Z_{T_j} – is a web service or desktop application that implements specific algorithms, processes, and functions of the Smart-system *S* ($j = \overline{1,k}, k \in \mathbb{N}, k$ – the number of developed web services and desktop applications that are part of the Smart-system *S*).

 $F = S: \{C_i | i = \overline{1, n}\}_{n \in \mathbb{N}}$ - is a set of functions, the functional filling-up of the Smart-system *S*, each function is the result of coordination and interaction of the Smart-system *S* elements.

 $C_i \subseteq D, C_i = \{D_y | y \ge 1, y \le m\}_{y \in \mathbb{N}, m \in \mathbb{N}}$ - is a subset of web services and desktop applications that are required to implement the *j*-th function of Smart-system *S*. The formation of this subset allows creating personalized pipelines and scenarios for using the developed web services and desktop applications (as well as the use of additional external software), which enables more flexibly in use of the services of the Smart-system for PM&R doctors. The formation of such pipelines and scenarios is beyond the scope of this article and should be considered separately.

 $E = \{prl, mid, os\}$ – is a set of elements (represented as layers) that combine into the Cloud-integrated Environment (CIE);

prl – physical resource layer represents physical hardware and facility resources;

 \dot{mid} – middle layer (using in the concepts of cloud service orchestration model [11, 38] represents resource abstraction and control layer. It is supposed to use OpenStack software platform;

os – operating system layer represents guest operating system. It is supposed to use Ubuntu server with LXDE (abbreviation for Lightweight X11 Desktop Environment) desktop environment or Xfce desktop environment. web services (RIA) and desktop applications runs on the operating system layer – $Z_{T_i} \in os$;

At the current stage of development, the Smart-system includes various technologies, web services, and desktop applications, in particular:

$$\sum_{j=1}^{l} Z_{T_j} = \left\{ T_1, T_2, T_3, T_4, T_5, T_6, T_7 \right\}$$
(3)

Where:

 T_1 – Remote consulting service – Smart-system's telemedicine module (which provides online video and audio communication) using modified open-source software Jitsi Meet [39].

 T_2 – Digital doctor's office of specialized medical care service, in particular the PM&R doctors. In the personal digital office, there are services for managing online appointments, including video consultations, personal doctor's and patient's profiles, fiscal management, a calendar for scheduling and planning consultations, access to the electronic health records (i.e., patient's profiles and health history), and a module for carrying out electronic advisory conclusions on the results of the video consultation.

 T_3 – Service for automated processing and integration of all basic workflows of a medical institution for interaction between an administrator, a doctor, and a patient.

 T_4 – Collaborative service for the creation and use of file-sharing and exchange services, in particular, for interacting and exchanging medical digital images via Digital Imaging and Communications in Medicine (DICOM). DICOM is the standard for the communication and management of medical imaging information and related data. DICOM is most used for storing and transmitting medical images enabling the integration of medical imaging devices such as scanners, servers, workstations, printers, network hardware, and picture archiving and communication systems (PACS) from multiple manufacturers. It has been widely adopted by hospitals and is making inroads into smaller applications such as dentists' and doctors' offices. DICOM incorporates standards for imaging modalities such as radiography, ultrasonography, computed tomography, magnetic resonance imaging, and radiation therapy. DICOM includes protocols for image exchange (e.g., via portable media such as SD cards), image compression, 3-D visualization, image presentation, and results reporting.

 $T_5 - UkrVect\bar{o}r\bar{e}s$ [40] web service. This is an NLU-powered toolkit for knowledge discovery, classification, diagnostics, and prediction – an entities similarity tool. You can think about UkrVect $\bar{o}r\bar{e}s$ as a kind of "cognitive-semantic calculator." The online toolkit UkrVect $\bar{o}r\bar{e}s$ covers the following elements of distributional analysis [13]: calculates semantic similarity between pairs of words; finds words semantically closest to the query word; applies simple algebraic operations to word vectors (addition, subtraction, finding average vector for a group of words and distances to this average value); draws semantic maps of relations between input words (it is useful to explore clusters and oppositions, or to test your hypotheses about them); gets the raw vectors (arrays of real values) and their visualizations for words in the chosen model; downloads default models; and uses other prognostic models distributive semantics freely distributed, by adjusting the configuration file.

 T_6 – vHealth Electronic Library service [41]. This is a distributed information system that allows you to store, use and share various collections of electronic documents (video and audio content) of arbitrary domain areas for distance learning of patients and their relatives, in particular, a rehabilitation complex of exercises and activities.

Consider in detail some services and applications developed according to the generalized formalization concept of the Smart-system for telemedicine support of rehabilitation measures, in particular, UkrVectores and vHealth services.

 T_7 – knowledge-oriented digital library/repository of scientific publications. Nowadays, numerous applications and tools are known that implement information retrieval technologies in various text sources in accordance with specified parameters. Moreover, the search results are provided to the user for each search parameter individually and not related to each other. And the application of Semantic Web technologies for the purpose of multi-parameter and related information retrieval in various sources in Ukraine is at the initial stage of development. A separate problem is the multimedia presentation of search results and their comparison with the conceptual structure of the domain of interest (Knowledge Domain) with the goal of extracting new knowledge. From this point of view, it is relevant for scientific research to process the scientific publications of one author, authors of a scientific unit and the academic institute, using the Semantic Web technologies, multimedia presentation of information, and effective support for the process of extracting new knowledge.

Consider in detail some services and applications developed according to the generalized formalization concept of the Smart-system for telemedicine support of rehabilitation measures, in particular, UkrVectores and vHealth services.

UkrVectores – an NLU-powered tool for knowledge discovery, classification, diagnostics, and prediction

The distributed numerical feature representations of words (word embeddings) and word vector space models, as a result, are well established in the field of computational linguistics and have been here for decades, see [42] and [13] for an extensive review. However, recently they received substantially growing attention. Learning word representations lies at the very foundation of many natural language processing (NLP) tasks because many NLP tasks rely on good feature representations for words that preserve their semantics as well as their context in a language.

The network service UkrVectōrēs computes the semantic relations (similarity) between the entities of the Ukrainian language within the selected distributional semantic model of the vector representation of entities (entities embeddings). UkrVectōrēs is a natural language distributional analysis and distributional semantic modeling web service (toolkit), a natural language research technique based on the study of the environment (distribution), individual entities in the text without the full lexical or grammatical meanings of these entities. In the general case, distributional analysis, and distributional semantic modeling [13] use, base, and examine the essence of a natural language, such as words or phrases. Within the framework of this method, an ordered set of universal procedures is applied to texts in natural language, which makes it possible to single out the basic units of the language (phonemes, morphemes, words, phrases), to classify them, and to learn the relation of semantic similarity between them.

The network service UkrVectōrēs is a tool that allows exploring the semantic relationships between entities in the framework of predictive models of distributional semantics (PMDS), using an open-source software library genism (Genism, n.d.) for processing and mathematical modeling of the natural language (including an application programming interface for different algorithms such as Word2vec, fastText, etc.). The user can choose one or several carefully prepared predictive models of distributional semantics (or use other models of vector representation for words of the Ukrainian language) learned on various text corpora, in particular, the WB [35] dataset.

The UkrVectores service covers the following elements of the distributional semantic analysis / modeling:

• computation of semantic similarity between pairs of entities (words) within the selected PMDS;

• computation of the entity closest to a given one within the selected PMDS (computation of semantic associates). In distributional semantics, words are usually represented as vectors in a multi-dimensional space of their contexts. Semantic similarity between two entities is then calculated as a cosine similarity between their corresponding vectors; it takes values between -1 and 1 (usually only values above 0 are used in practical tasks). 0 value roughly means the entities lack similar contexts, and thus their meanings are unrelated to each other. 1 value means that the entities' contexts are identical, and thus their meaning is quite similar;

• applying simple algebraic operations to entity vectors (addition, subtraction, finding average vector for a group of entities and distances to this average value) within the selected PMDS;

• generation of the semantic maps (using the open-source software toolkit TensorFlow) of relations between input entities (it is useful to explore clusters and oppositions, or to test your hypotheses about them);

• using other freely shared PMDS via special configuration file.

Let us consider the methodology of a user experience with the graphical user interface of the UkrVectōrēs single-page application, in particular, for the distributional semantic analysis of natural language texts. Requirement analysis for this problem domain was done by the approach [43].

Computation of the semantic associates for a given entity (word) within the selected distribution-semantic model. To use this function, you need to:

1. Open the graphical user interface (GUI) of the UkrVectōrēs Single Page Application (SPA) using the current version of Google Chrome, Mozilla Firefox, or Microsoft Edge web browser. To do this, enter the following link in the address bar of the web browser: <u>https://ukrvectores.ai-service.ml/</u> (the link may differ, it depends on the deployment features of the UkrVectōrēs service) and select the Semantic Associates operation mode in the main menu, as shown in Figure 3.

2. Using the drop-down list of the select component named Models (in Ukrainian – Моделі) in Figure 4, choose the desired distributional semantic model, within which the computation of semantic associates will be carried out (by default the neural vector model for words representation "White Book" is used (using the "White Paper on Physical and Rehabilitation Medicine in Europe" dataset), word2vec word embeddings algorithm with the dimension of 500d. The entity is a word, lemmatized, reduced to lower case. Hyperparameters of word2vec are: *-size 500 -negative 5 -window 5 -threads 24 -min_count 10 -iter 20*). 3. In the field of the input component named "Enter the word lemma," specify the desired word lemma for

3. In the field of the input component named "Enter the word lemma," specify the desired word lemma for which you want to compute semantic associates (for example, rehabilitation (in Ukrainian – реабілітація), as shown in Figure 3) and press the "Enter" key or the "Compute" button.

4. Semantic Associates will be displayed on the screen as shown in Figure 3 (by default, the first 100 associates for decreasing the cosine similarity coefficient are displayed) for the given lemma of the word rehabilitation (in Ukrainian – peaбiлiтація) within the selected distributional semantic model "White Book".

5. Using the "Entity" (in Ukrainian – "Сутність") element, the user can choose to display the semantic associates alphabetically as shown in Figure 5.

Using the "Cosine similarity" (in Ukrainian – "Косинусна близькість") element, the user can choose to display the semantic associates by the cosine similarity coefficient (by increasing or decreasing) as shown in Figure 6.

UkrVectörês × +				🗙 – a ×
$\leftarrow \rightarrow$ C \textcircled{o} O	https://ukrvectores.e-library.ml/ua/processing/terms?		☆	⊠ IN 🚯 🖆
YouTube = 127.0.0.1:5000 (127.0.0.1:8000)	😑 192.168.1.124 🌐 192.168.1.123:8443 🔲 OpenStack 🧄 m	eeting-tips.ml 🚺 Slides 🗋 Сервіси 🗋 DevTools 🗋 Хрол	I 🗅 Software architecture 🗋 Патенти	C Other Bookmarks
≡ -	Семантичні асоціати Центр лек	сичного кластера Семантична близькість	Семантична карта	Моделі: whitebook.lowercased.word ◄
	Обчислення семантич	них асоціатів для однослівних (сутностей	^
Сервіс обчислює	семантичні асоціати слова українською мовою	в рамках обраної моделі.		
Медицини (ФРМ) включають забез рівнях, пропонува громадськості.15 загальними пере, організацію охори права осіб з обме 2014-2021 роки т	я нейронна векторна модель представлення слі в Європі» – розроблена чотирма Європейським печення консолідуючої системи для європейсь Інаголицує на важливості ОРМ – первичної ме думовами та історією по всієї Європі. ФРМ є міх они здоров'я (BOO3). Діяльність ФРМ базується женнями життеділяльность Доседітня доповідь з а ініціатива BOO3 «Реабілітація 2030: заклик до / у, Параметри word2vec: -size 500 -negative 7 -win Вевдіть лему слова реабілітація	що юму та гню я про		
	Filter			
	Семантичні асоціати			
	Сутність	Косинусна близькість 🕹		
	допомоги	0.9999390840530396		Smo
$\boldsymbol{\diamond}$	фізичної	0.9999371767044067		Close Contraction
		UkrVectōrēs, Україна 2021		8

Figure 3. GUI of the UkrVectores SPA Service ("Semantic Associates" Mode).

Generation of semantic maps (using the open-source software toolkit TensorFlow, namely Tensor-Board) of relations between words within the selected distributional semantic model. To use this function, you need to:

1. Open the GUI of the UkrVectōrēs SPA using the current version of Google Chrome, Mozilla Firefox, or Microsoft Edge web browser. To do this, enter the following link in the address bar of the web browser: <u>https://ukrvectores.ai-service.ml</u> (the link may differ, it depends on the deployment features of the UkrVectōrēs service) and select the Semantic map mode in the main menu, as shown in Figure 7.

2. Using the drop-down list of the select component named Models (in Ukrainian – Моделі) in Figure 7, choose the desired distributional semantic model, within which the computation of semantic associates will be carried out (by default the neural vector model for words representation "White Book" is used (using the "White Paper on Physical and Rehabilitation Medicine in Europe" dataset), word2vec word embeddings algorithm with the dimension of 500d. The entity is a word, lemmatized, reduced to lower case. Hyperparameters of word2vec are: -size 500 -negative 5 -window 5 -threads 24 -min_count 10 -iter 20). 3. An example of visualization of the semantic associates of the lemma of the word "rehabilitation" (in Ukrainian – pea6iлiraцiя) is shown in Figure 8.

➡ UkrVectörës × +				😁 – ø ×
\leftarrow \rightarrow C \textcircled{a}	C A https://ukrvectores.e-library.ml/ua/processing/terms		☆	⊠ III\ 🚯 📫
■ YouTube = 127.0.0.1:5000 ⊕ 127.0.0.1:80	00 👘 192.168.1.124 🕀 192.168.1.123:8443 📑 OpenStack 🦪 n	neeting-tips.ml 🚺 Slides 🗋 Сервіси 🗋 DevTools 🗋 Хрол	🗅 Software architecture 🗋 Патенти	C Other Bookmarks
= =	Семантичні асоціати Центр лек	сичного кластера Семантична близькість	Семантична карта	Моделі: whitebook.lowercased.word 👻
	Обчислення семантич	них асоціатів для однослівних (сутностей	
Сервіс обчислю	є семантичні асоціати слова українською мовою	в рамках обраної моделі.		
Використовуєті Медицини (ФРР включають заб рівнях, пропону громадськості. загальними пер організацію охх права осіб з об 2014-2021 роки нижнього регис	нь,що льному ціїта світню нція про на			
	Сутність	Косинусна близькість 🕹		
	допомоги	0.9999390840530396		SIND
<u> </u>	фізичної	0.9999371767044067		Dise The
		UkrVectōrēs, Україна 2021		

Figure 4. GUI of the UkrVectōrēs SPA Service ("Semantic Associates" Mode, the Select Component Called "Models").


UkrVectörës	×	+											Ģ	0 -	đ	×
$\leftarrow \rightarrow \mathbf{C}$		0	A https://ukrvectores.e-lit	orary.ml/ua/pro								ជ		. ⊡	in 🌒	=•
💌 YouTube 📃 127.0.0	.1:5000 🕀 12	27.0.0.1:8000	- 192.168.1.124 () 192.168.	.123:8443 🔲 0	IpenStack 🧳 mee	ting-tips.ml SS	ilides 🗋 Сервіси	DevTools	Хрол 🗋 Sot	ftware archite	cture 🗋 Пате	енти		D	Other Bool	kmarks
= =			Семантичн	асоціати	Центр лекси	чного кластера	Семанті	ична близькість	Сема	нтична кар	та		whitebo	ok.lowerca		оделі: rd -
	Медицин включак рівнях, п громадс загальни організа права ос 2014-202	ни (ФРМ) в роть забезп ропонуван ькості.БК ими перед цію охорої іб з обмеж 21 роки та о регистру	нейронна векторна мо в Свропі» – розроблена іечення консолідуючої наголошує на важливо умовами та історією пк ни здоров'я (ВООЗ). Дік кеннями житте діяльно ініціатива ВООЗ «Реабі и. Параметри word2vec: Введіть лему слова реабілітація Filter	чотирма Єв системи для алів для рез сті ФРМ – по всієї Єврог пльність ФРІ сті, Всесвітн літація 2030	ропейськими я європейськи идентів та ліка врвинної меди іі. ФРМ є міжн И базується ст я доповідь з о : заклик до дії	Органами ФР іх країн, інфор арів ФРМ та ін ччної спеціали ародно визна грого на доку обмежень жит й». Алгоритм	² М і є довідни рмування осіб нформування ьності, яка пр ана та є партн ментах Орган гтєдіяльності, word2vec word	иком для лікарі 6, що ухвалюют про ФРМ меди едставлена в у іером провідни ізації Об'єднан Глобальний П	ів ФРМ у Є гь рішення ичної спіль исій Європі, их міжнаро, их Націй (О лан дій ВО	вропі). Во на європ ноти, інш , з особли дних орга ООН) та В ОЗ з обме	на має кіль ейському т их фахівців івим согриз анів, включ ООЗ, таких жень иттє,	ька значень, щі а національної з реабілітації та s disciplinae, аючи Всесвітні як Конвенція п діяльності на пово, приведен	о му і ю 1ро			
			Семантичні асоціати													
			Сутність 🕈			Косинусна бл	изькість									
			активність			0.99992257356	64368									
			британія			0.99992215633	39233									mup
			взаємодії			0.99992209672	92786								DOEKT HB C.	
						UkrVectörës,	Україна 2021							¢		Ň

Figure 5. GUI of the UkrVectores SPA Service ("Semantic Associates" Mode, the "Entity" Element).

Інформаційні системи

The compilation & deployment technologies, and more detailed description of the source code of the UkrVectōrēs service, as well as the methodology for training the distributional semantic model of the vector representation of entities (using the dataset - "White Paper on Physical and Rehabilitation Medicine (PRM) in Europe"), are available in [40]. Currently, the most recent version of the UkrVectōrēs service is available at <u>https://ukrvectores.ai-service.ml/</u> and is free for use in R&D and teaching purposes.

UkrVectörés						•	- (×
$\leftarrow \rightarrow \mathbf{C}$		C A https://ukrvectores.e-library.ml/ua/processing/te				ជ		۲	≡•
YouTube 127.0.0.1:5000	127.0.0.1:80	00 = 192.168.1.124 🌐 192.168.1.123:8443 📑 OpenStack	meeting-tips.ml 🛛 Slides	🗅 Сервіси 🗋 DevTools 🗋 Хрол	1 🗋 Software architecture 📋 Патенти		Ci ot#	er Bookn	narks
= =		Семантичні асоціати Центр	лексичного кластера	Семантична близькість	Семантична карта	whiteboo	k.lowercas		делі: І 👻
		Веедіть лему слова peaбiлiтація Filter			Обчислити				^
		Семантичні асоціати							
		Сутність	Косинусна близьк	ість 4					
		допомоги	0.9999390840530396	ò					
		фізичної	0.9999371767044067	,					
		різних	0.9999361038208008	3					
		охорони	0.999936044216156						
		здоров	0.9999358654022217						
		лікування	0.9999351501464844	I					
		включає	0.9999350309371948	3			Ores	He Oth	ap
3		втручання	0.9999335408210754	1			One	N. C.	~
			UkrVectōrēs, Украї	на 2021		Á			



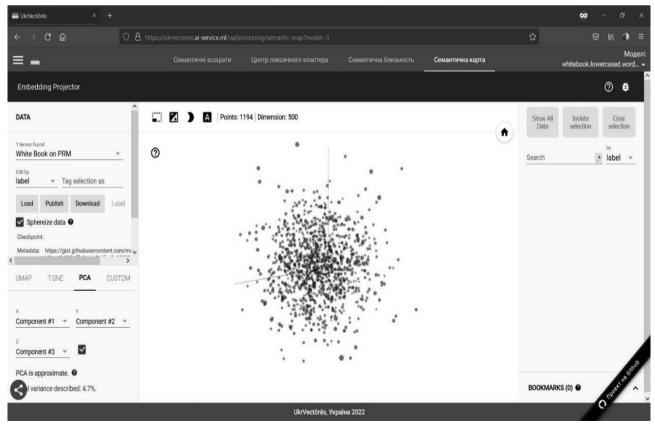


Figure 7. GUI of the UkrVectores SPA Service ("Semantic Map" Mode).

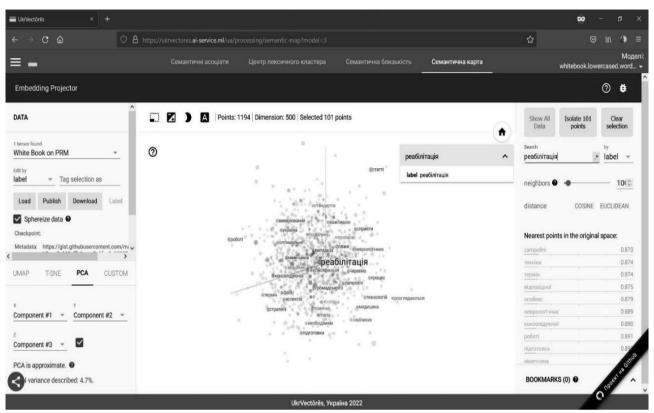


Figure 8. Visualization of the Semantic Associates of the Lemma of the Word in Ukrainian – реабілітація.

vHealth - the digital library of media content

The digital library of media content of the TISP Smart-system subsystem - the vHealth service [41] is a distributed information system that allows the storage, use, and sharing of various collections of electronic documents (video and audio content) of arbitrary domain areas, for distance learning of patients and their relatives, in particular, a rehabilitation set of exercises.

One of the main tasks and purposes of the vHealth service is the integration of information resources and efficient navigation within them. Integration of information resources is their unification to use different information while preserving its properties, presentation features, and the ability to process it. The pooling of resources can occur both physically and virtually. However, at the same time, such a combination should provide the user with the perception of the necessary information as a single information space: an electronic library should ensure work with databases and high efficiency of the information search. Effective navigation in the electronic library is the ability of the user to find the information of interest to them in all available information space with the greatest completeness and accuracy at the least effort. To solve this problem, the vHealth service uses smart search based on predictive models of distributional semantics.

The vHealth service has the following features:

- complete control over media content and user data;
- support for multiple publishing workflows: public, private, unlisted, and custom;
- types of multiple media support: video, audio, image, pdf (and docx in future releases);
- multiple media classification options: categories, tags, and custom;
- intelligent information search in real time based on the predictive models of distributional semantics (lexical, symbolic, and attribute search);
- playlists for audio and video content: create playlists, add, and reorder content;
- SPA responsive design: including light and dark themes;
- advanced users' management: allows self-registration, invite only, closed;
- configurable actions: allows download, add comments, add likes, dislikes, report media;
- enhanced video player: customized video.js player with multiple resolution and playback speed options;
- multiple transcoding profiles: sane defaults for multiple dimensions (240p, 360p, 480p, 720p, 1080p) and multiple profiles (h264, h265, vp9);
- chunked file uploads: for pausable/resumable upload of content;
- logging of the user's session with the system with the ability to switch to each of the previously existing system states;
- manipulating the structure of the description of the media content object;
- support of the appliance of hypertext and hypermedia links, which provides the user with a quick transition from an object or its element to another interrelated object or element.

The compilation, deployment, and a more detailed description of the source code of the vHealth service, as well as the methodology of user interaction with the GUI of the vHealth application, require a separate review and is beyond the scope of this article. Currently, the most recent version of the vHealth service is available at <u>https://vhealth.ai-service.ml/</u> and is free for use for R&D and teaching purposes. To start working with the vHealth service, you need to be an authorized user (log in), so the demo account was created to demonstrate how the service works. You can log in using the login and password of the demo profile account (login: demouser; password: JyMyuC6nMdD494T).

Conclusion

The purpose of our research was to develop a formal model, software implementation, and the methodological foundations for the use of services of the remote Patient / Personal-centered Smart-system for providing medical rehabilitation assistance to patients in a pandemic.

In this paper, we introduced and defined:

- the basic concepts of the new Hybrid E-rehabilitation notion and its fundamental foundations;
- the formalization concept of the new Patient / Person-centered Smart-system for remote support of rehabilitation activities and services;

• the methodological foundations for the use of services (UkrVectōrēs and vHealth) of the remote Patient / Person-centered Smart-system.

The software implementation of the services of the Smart-system for remote support of rehabilitation activities and services has been developed, in particular:

- the digital library of media content of the telerehabilitation subsystem of TISP the vHealth service;
- the UkrVectōrēs service NLU-powered network tool for knowledge discovery, classification, diagnostics, and prediction.

The research results were presented by our team on the All-Ukrainian forum "Ukraine 30: Education and Science" in section – "Big data Ukraine platform." Also, the research results (in teleconference and offline) were presented during the workshop "Digital services and devices for rehabilitation measures support."

Further research

This study can be extended by future research in several directions, both in theory and in practice. Further research is also planned in the definition and application of efficient mathematical methods for big data analysis; modeling and creating scenarios (workflows) for predicting and optimizing the entire complex of rehabilitation procedures and their routing using system tools; and technologies, and experience in the development of rehabilitation systems and complexes that have already been tested by our team.

In a future study, our teams plan to implement HIS to optimize the time spent by specialists of the multidisciplinary team in the use of ICF in the rehabilitation of cancer patients (including breast cancer). Further research will aim to determine and apply effective mathematical methods of big data analysis, modeling and developing of prediction scenarios, and optimization of the full set of rehabilitation procedures and their routing. This will employ tools already tested in the team system, technologies, and experience in developing rehabilitation systems.

Acknowledgements

Corresponding author Vitalii Yu. Velychko, on behalf of himself and co-authors Kyrylo Malakhov, Tetiana V. Semykopna, and Oleksandr Shchurov thanks first author Oleksandr Palagin, Academician of the National Academy of Sciences of Ukraine, Doctor of Technical Sciences, Professor, Honored Inventor of Ukraine, Deputy Director for Research of the V. M. Glushkov institute of Cybernetics of the National Academy of Sciences of Ukraine, Head of the Microprocessor Technology Department, who served as the scientific supervisor for this research.

This study would not have been possible without the financial support of the National Research Foundation of Ukraine. Our work was funded by Grant contract № 159/01/0245 (07.05.2021) from the National Research Foundation of Ukraine, at the intersection of work on projects entitled: "Transdisciplinary intelligent information and analytical system for the rehabilitation processes support in a pandemic (TISP)" and "Development of the cloud-based platform for patient-centered telerehabilitation of oncology patients with mathematical-related modeling."

References

- 1. PALAGIN, O. (Ed.) (2021). Transdisciplinary intelligent information and analytical system for the rehabilitation processes support in a pandemic. Kyiv: Prosvita; Sofia: ITHEA. DOI: <u>https://doi.org/10.54521/ibs34</u>.
- KURGAEV, A. F., PALAGIN, O. V. (2021) Rehabilitation According to the Biological Feedback [Poster presentation]. In: 11th IEEE International Conference on Intelligent Data Acquisition and Advanced Computing Systems: Technology and Applications (IDAACS). Cracow: 22-25 September 2021. IEEE: p. 1170-1175. DOI: <u>https://doi.org/10.1109/IDAACS53288.2021.9660953</u>.
- PALAGIN, A., SEMIKOPNAYA, T., CHAIKOVSKY, I., SIVAK, O. (2020) Telerehabilitation: Information and technological support, experience of application. *Journal Clinical Informatics and Telemedicine*. 15(16). p. 35–44. DOI: <u>https://doi.org/10.31071/kit2020.16.15</u>.
- 4. National Research Foundation of Ukraine. [Online] Available from: https://nrfu.org.ua/ [Accessed: 22 June 2022].
- PALAGIN, O., MALAKHOV, K., VELYCHKO, V., SEMYKOPNA, T. (2022) Hybrid e-rehabilitation services: SMART-system for remote support of rehabilitation activities and services. *The International Journal of Telerehabilitation*. Special Issue: Research Status Report Ukraine. DOI: <u>https://doi.org/10.5195/ijt.2022.6480</u>.

- VELYCHKO, V., MALAKHOV, K., SHCHUROV, O., SEMYKOPNA, T., PALAGIN, O. (2021) Smart-system for remote support of rehabilitation activities and services: formal model and applications development. Ukrainian Journal of Physical and Rehabilitation Medicine. 9(3-4). p. 85-94. DOI: <u>https://doi.org/10.54601/2523-479X.2021.9.3-4.11</u>.
- KOTLYK, S. (Ed.) (2022). New Information Technologies, Simulation and Automation. Iowa State University Digital Press. DOI: <u>https://doi.org/10.31274/isudp.2022.121</u>.
- PALAGIN, A., PETRENKO, N., VELYCHKO, V., MALAKHOV, K., KARUN, O. (2011) Principles of design and software development models of ontological-driven computer systems. *Problemi informatizacii ta upravlinnâ*. 2(34). p. 96–101. DOI: <u>https://doi.org/10.18372/2073-4751.2.9214</u>
 PALAGIN A V. PETRENKO N.G. MALAKHOV K.S. (2011) Technique for designing a domain ontology. *Computer means, networks, and*
- PALAGIN, A.V., PETRENKO, N.G., MALAKHOV, K. S. (2011) Technique for designing a domain ontology. *Computer means, networks and systems*. [Online] 10, p. 5-12. Available from: <u>http://www.dasd.com.ua/kzms/2011/2011_st1.pdf</u> [Accessed 22 June 2022].
- PALAGIN, A.V., PETRENKO, N.G., VELYCHKO, V.YU., MALAKHOV, K.S. (2014) Development of formal models, algorithms, procedures, engineering and functioning of the software system "Instrumental complex for ontological engineering purpose". In: Proceedings of the 9th International Conference of Programming UkrPROG. CEUR Workshop Proceedings 1843. Kyiv, Ukraine, May 20-22, 2014. [Online] Available from: http://ceur-ws.org/Vol-1843/221-232.pdf [Accessed: 22 June 2022].
- PALAGIN, O.V., VELYCHKO, V.YU., MALAKHOV, K.S., SHCHUROV, O.S. (2018) Research and development workstation environment: the new class of current research information systems. In: Proceedings of the 11th International Conference of Programming UkrPROG 2018. CEUR Workshop Proceedings 2139. Kyiv, Ukraine, May 22-24, 2018. [Online] Available from: <u>http://ceur-ws.org/Vol-2139/255-269.pdf</u> [Accessed: 22 June 2022].
- VELYCHKO, V.YU., MALAKHOV, K.S., SEMENKOV, V.V., STRIZHAK, A.E. (2014) Integrated Tools for Engineering Ontologies. *Information Models and Analyses*. [Online] 3(4). p. 336–361. Available from: <u>http://www.foibg.com/ijima/vol03/ijima03-04-p03.pdf</u> [Accessed 22 June 2022].
- PALAGIN, O.V., VELYCHKO, V.YU., MALAKHOV, K.S., SHCHUROV, O.S. (2020) Distributional semantic modeling: a revised technique to train term/word vector space models applying the ontology-related approach. In: Proceedings 12th International Scientific and Practical Conference of Programming UkrPROG 2020, Kyiv, Ukraine, September 15-16, 2020. [Online] Available from: <u>http://ceur-ws.org/Vol-2866/ceur_342-352palagin34.pdf</u> [Accessed 22 June 2022].
- PALAGIN, A., PETRENKO, N. (2018) Methodological Foundations for Development, Formation and IT-support of Transdisciplinary Research. Journal of Automation and Information Sciences. 50(10). p. 1-17. DOI: <u>https://doi.org/10.1615/JAutomatInfScien.v50.i10.10</u>.
- SHIGEKAWA, E., FIX, M., CORBETT, G., ROBY, D., COFFMAN, J. (2018) The Current State of Telehealth Evidence: A Rapid Review. Health Aff Proj Hope. 37(12). p. 1975-1982. DOI: <u>https://doi.org/10.1377/hlthaff.2018.05132</u>.
- Center for Connected Health Policy Fall 2020 Telehealth Report. [Online] Available from: <u>https://www.pavmt.org/blog-detail/center-connected-health-policy-fall-2020-telehealt</u> [Accessed: 22 June 2022].
- DOARN, C.R. PRUITT, S., JACOBS, J., et al. (2014) Federal Efforts to Define and Advance Telehealth A Work in Progress. *Telemed J E Health*. 20(5). p. 409-418. DOI: <u>https://doi.org/10.1089/tmj.2013.0336</u>.
- 18. Telehealth Fact Sheet | AHA. [Online] Available from: <u>https://www.aha.org/center/emerging-issues/market-insights/telehealth/telehealth-factsheet</u> [Accessed: 22 June 2022].
- SASANGOHAR, F., DAVIS, E., KASH, B., SHAH, S. (2018) Remote Patient Monitoring and Telemedicine in Neonatal and Pediatric Settings: Scoping Literature Review. J Med Internet Res. 20(12). p. 295. DOI: <u>https://doi.org/10.2196/jmir.9403</u>.
- 20. MAKKAR, A., SIATKOWSKI, R., SZYLD, E., GANGULY, A., SEKAR, K. (2020) Scope of telemedicine in neonatology. *Zhongguo Dang Dai* Er Ke Za Zhi Chin J Contemp Pediatr. 22(5). p. 396-408.
- MARKERT, C., SASANGOHAR, F., MORTAZAVI, B., FIELDS, S. (2021) The Use of Telehealth Technology to Support Health Coaching for Older Adults: Literature Review. JMIR Hum Factors. 8(1). DOI: <u>https://doi.org/10.2196/23796</u>.
- COLE, T., ROBINSON, D., KELLEY-FREEMAN, A. et al. (2021) Patient Satisfaction With Medications for Opioid Use Disorder Treatment via Telemedicine: Brief Literature Review and Development of a New Assessment. Front Public Health. 8. DOI: <u>https://doi.org/10.3389/</u> fpubh.2020.557275.
- KRUSE, C., PESEK, B., ANDERSON, M., BRENNAN, K., COMFORT, H. (2019) Telemonitoring to Manage Chronic Obstructive Pulmonary Disease: Systematic Literature Review. *JMIR Med Inform*. 7(1). DOI: <u>https://doi.org/10.2196/11496</u>.
- TAUBEN, D.J., LANGFORD, D.J., STURGEON, J.A. et al. (2020) Optimizing telehealth pain care after COVID-19. Pain. 161(11). p. 2437-2445. DOI: <u>https://doi.org/10.1097/j.pain.00000000002048</u>.
- HRSA (2021) Uniform Data System Reporting Requirements for 2021 Health Center Data. [Online] August 2021. Available from: <u>https://bphc.hrsa.gov/sites/default/files/bphc/datareporting/pdf/2021-uds-manual.pdf</u> [Accessed: 22 June 2022].
- ATA (2020) Reimagining Virtual Care beyond COVID-19. [Online] June 2020. Available from: <u>https://www.americantelemed.org/blog/reimagin-ing-virtual-care-beyond-covid-19/</u> [Accessed: 22 June 2022].
- World Health Organization Europe (2020) Digital health: transforming and extending the delivery of health services. [Online] September 2020. Available from: <u>https://www.euro.who.int/en/health-topics/Health-systems/digital-health/news/news/2020/9/digital-health-transforming-and-extending-the-delivery-of-health-services</u> [Accessed: 22 June 2022].
- CDC (2021) Public Health Impact of Digital Health: Reinventing the Wheel. [Online] January 2020. Available from: <u>https://blogs.cdc.gov/genom-ics/2021/01/15/public-health-impact-2/</u> [Accessed: 22 June 2022].
- 29. CDC (2020) *Healthcare Workers. Centers for Disease Control and Prevention.* [Online] February 2020. Available from: <u>https://www.cdc.gov/coronavirus/2019-ncov/hcp/telehealth.html</u> [Accessed: 22 June 2022].
- ICD10Monitor (2020) CMS Guidance for Remote Patient Monitoring (RPM). [Online] June 2020. Available from: <u>https://icd10monitor.com/cms-guidance-for-remote-patient-monitoring-rpm/</u> [Accessed: 22 June 2022].
- 31. EYSENBACH, G. (2001) What is e-health? J Med Internet Res. 3(2). DOI: https://doi.org/10.2196/jmir.3.2.e20.
- 32. Eztalks (2022) Main Difference Between eHealth and mHealth. [Online] January 2022. Available from: <u>https://eztalks.com/healthcare/main-difference-between-ehealth-and-mhealth.html</u> [Accessed: 22 June 2022].
- WERNHART, A., GAHBAUER, S., HALUZA, D. (2019) eHealth and telemedicine: Practices and beliefs among healthcare professionals and medical students at a medical university. *PLoS ONE*. 14(2). DOI: <u>https://doi.org/10.1371/journal.pone.0213067</u>.
- 34. LITVIN, A.A., VELYCHKO, V.Y., KAVERYNSKYI, V.V. (2021) Tree-based semantic analysis method for natural language phrase to formal query conversion. *Radio Electronics, Computer Science, Control.* 2. p. 105–113. DOI: <u>https://doi.org/10.15588/1607-3274-2021-2-11</u>.
- 35. NEGRINI, S. (2018) European Physical and Rehabilitation Medicine Bodies Alliance. White book on physical and rehabilitation medicine (PRM) in Europe. Chapter 1. Definitions and concepts of PRM. European Journal of Physical and Rehabilitation Medicine. 54(2), p. 156–165. DOI: https://doi.org/10.23736/s1973-9087.18.05144-4.
- GLADUN, V., VELYCHKO, V., IVASKIV, Y. (2008) Selfstructurized Systems. Information Theories & Applications. [Online] 15(1). p. 5–13. Available from: <u>http://www.foibg.com/ijita/vol15/ijita15-1-p01.pdf</u> [Accessed 22 June 2022].
- 37. CHEBANYUK O.V. (2018) An Approach of Text to Model Transformation of Software Models. In *Proceedings of the 13th International Conference on Evaluation of Novel Approaches to Software Engineering* (ENASE 2018), 432-439. DOI: https://doi.org/10.5220/0006804504320439
- 38. BHOWMIK, S. (2017) Cloud Computing. Cambridge University Press.
- 39. GitHub (2022) *Jitsi Meet Secure, Simple and Scalable Video Conferences that you use as a standalone app or embed in your web application.* [Online]. Available from: <u>https://github.com/jitsi/jitsi-meet</u> [Accessed: 22 June 2022].

- 40. GitHub (2022) UkrVectōrēs An NLU-Powered tool for knowledge discovery, classification, diagnostics, and prediction. [Online]. Available from: https://github.com/malakhovks/docsim [Accessed: 22 June 2022].
- vHealth (2022) vHealth modern web platform for viewing and sharing media (streaming video training service, for distance learning of patients, in particular, a rehabilitation complex of exercises). [Online]. Available from: <u>https://vhealth.ai-service.ml/</u> [Accessed: 22 June 2022].
- 42. TURNEY, P.D., PANTEL, P. (2010) From frequency to meaning: Vector space models of semantics. *Journal of Artificial Intelligence Research*. 37(1). p. 141–188. DOI: <u>https://dl.acm.org/doi/10.5555/1861751.1861756</u>.
- CHEBANYUK O.V, PALAHIN O.V, MARKOV K.K. (2020) Domain engineering approach of software requirements analysis In: *Proceedings* of the 12th International Scientific and Practical Conference of Programming UkrPROG 2020, Kyiv, Ukraine, September 15-16, 2020. [Online] Available from: http://ceur-ws.org/Vol-2866/ceur_164-172_chebanuk16.pdf [Accessed 22 June 2022].

Література

- 1. Трансдисциплінарна інтелектуальна інформаційно-аналітична система супроводження процесів реабілітації при пандемії : монографія / ред. О. В. Палагін. Софія : ITHEA, 2021. 348 с. URL: <u>https://doi.org/10.54521/ibs34</u> (дата звернення: 23.06.2022).
- Kurgaev A. F., Palagin O. V. Rehabilitation according to the biological feedback. 2021 11th IEEE international conference on intelligent data acquisition and advanced computing systems: technology and applications (IDAACS), Cracow, Poland, 22–25 September 2021. 2021. URL: <u>https://doi.org/10.1109/idaacs53288.2021.9660953</u> (date of access: 23.06.2022).
- 3. Telerehabilitation: information and technological support, experience of application / A. V. Palagin et al. *Klinical informatics and telemedicine*. 2020. Vol. 15, no. 16. P. 35–44. URL: <u>https://doi.org/10.31071/kit2020.16.15</u> (date of access: 23.06.2022).
- Національний фонд досліджень України Віримо в нашу перемогу! Національний фонд досліджень України. URL: <u>https://nrfu.org.</u> ua/ (date of access: 23.06.2022).
- Hybrid e-rehabilitation services: SMART-system for remote support of rehabilitation activities and services / O. V. Palagin et al. International journal of telerehabilitation. 2022. URL: <u>https://doi.org/10.5195/ijt.2022.6480</u> (date of access: 23.06.2022).
- Velychko V., Malakhov K., Shchurov O., Semykopna T., Palagin O. Smart-system for remote support of rehabilitation activities and services: formal model and applications development. Ukrainian journal of physical and rehabilitation medicine. 2021. Vol. 9, no. 3-4. URL: <u>https:// doi.org/10.54601/2523-479x.2021.9.3-4.11</u> (date of access: 23.06.2022).
- Нові інформаційні технології, моделювання та автоматизація: монографія / ред. С. Котлик. Одеса : Екологія, 2022. 724 с. DOI: <u>https://doi.org/10.31274/isudp.2022.121</u> (date of access: 23.06.2022).
- 8. Principles of design and software development models of ontological-driven computer systems / O. Palagin et al. *Problems of informatization and management*. 2011. Vol. 2, no. 34. URL: <u>https://doi.org/10.18372/2073-4751.2.9214</u> (date of access: 23.06.2022).
- Palagin A.V., Petrenko N.G., Malakhov K. S., 2011. Technique for designing a domain ontology. Computer means, networks and systems, no. 10, pp. 5-12. URL: <u>http://www.dasd.com.ua/kzms/2011/2011_st1.pdf</u> (date of access: 23.06.2022).
- Palagin A.V., Petrenko N.G., Velychko V.Yu., Malakhov K.S., 2014. Development of formal models, algorithms, procedures, engineering and functioning of the software system "Instrumental complex for ontological engineering purpose". In: *Proceedings of the 9th International Conference of Programming UkrPROG*. CEUR Workshop Proceedings 1843. Kyiv, Ukraine, May 20-22, 2014. URL: <u>http://ceur-ws.org/Vol-1843/221-232.pdf</u> (date of access: 23.06.2022).
- Palagin O.V., Velychko V.Yu., Malakhov K.S., Shchurov O.S., 2018. Research and development workstation environment: the new class of current research information systems. In: *Proceedings of the 11th International Conference of Programming UkrPROG 2018*. CEUR Workshop Proceedings 2139. Kyiv, Ukraine, May 22-24, 2018. URL: <u>http://ceur-ws.org/Vol-2139/255-269.pdf</u> (date of access: 23.06.2022).
- 12. Velychko V.Yu., Malakhov K.S., Semenkov V.V., Strizhak A.E., 2014. Integrated Tools for Engineering Ontologies. *Information Models and Analyses*, no. 4, pp. 336-361. URL: <u>http://www.foibg.com/ijima/vol03/ijima03-04-p03.pdf</u> (date of access: 23.06.2022).
- Palagin O.V., Velychko V.Yu., Malakhov K.S., Shchurov O.S., 2020. Distributional semantic modeling: a revised technique to train term/ word vector space models applying the ontology-related approach. In: *Proceedings of the 12th International Scientific and Practical Conference of Programming UkrPROG 2020*. CEUR Workshop Proceedings 2866. Kyiv, Ukraine, September 15-16, 2020. URL: <u>http://ceur-ws.org/Vol-2866/ceur_342-352palagin34.pdf</u> (date of access: 23.06.2022).
- Palagin A. V., Petrenko N. G. Methodological foundations for development, formation and it-support of transdisciplinary research. *Journal of automation and information sciences*. 2018. Vol. 50, no. 10. P. 1–17. URL: <u>https://doi.org/10.1615/jautomatinfscien.v50.i10.10</u> (date of access: 23.06.2022).
- The current state of telehealth evidence: a rapid review / E. Shigekawa et al. *Health affairs*. 2018. Vol. 37, no. 12. P. 1975–1982. URL: <u>https://doi.org/10.1377/hlthaff.2018.05132</u> (date of access: 23.06.2022).
- Center for connected health policy fall 2020 telehealth report. PAVMT.org. URL: <u>https://www.pavmt.org/blog-detail/center-connected-health-policy-fall-2020-telehealt</u> (date of access: 23.06.2022).
- 17. Federal efforts to define and advance telehealth-a work in progress / C. R. Doarn et al. *Telemedicine and e-Health*. 2014. Vol. 20, no. 5. P. 409–418. URL: <u>https://doi.org/10.1089/tmj.2013.0336</u> (date of access: 23.06.2022).
- 18. Telehealth fact sheet | AHA. American Hospital Association. URL: <u>https://www.aha.org/center/emerging-issues/market-insights/telehealth/</u> telehealth-factsheet (date of access: 23.06.2022).
- Remote patient monitoring and telemedicine in neonatal and pediatric settings: scoping literature review / F. Sasangohar et al. Journal of medical internet research. 2018. Vol. 20, no. 12. P. e295. URL: <u>https://doi.org/10.2196/jmir.9403</u> (date of access: 23.06.2022).
- MAKKAR, A., SIATKOWSKI, R., SZYLD, E., GANGULY, A., SEKAR, K. 2020. Scope of telemedicine in neonatology. *Zhongguo Dang Dai Er Ke Za Zhi Chin J Contemp Pediatr.* 22(5). p. 396-408.
- 21. The use of telehealth technology to support health coaching for seniors: a literature review (preprint) / C. Markert et al. *JMIR human factors*. 2020. URL: <u>https://doi.org/10.2196/23796</u> (date of access: 23.06.2022).
- Patient satisfaction with medications for opioid use disorder treatment via telemedicine: brief literature review and development of a new assessment / T. O. Cole et al. *Frontiers in public health.* 2021. Vol. 8. URL: <u>https://doi.org/10.3389/fpubh.2020.557275</u> (date of access: 23.06.2022).
- 23. Telemonitoring to manage chronic obstructive pulmonary disease: systematic literature review / C. Kruse et al. *JMIR medical informatics*. 2019. Vol. 7, no. 1. P. e11496. URL: <u>https://doi.org/10.2196/11496</u> (date of access: 23.06.2022).
- Optimizing telehealth pain care after COVID-19 / D. J. Tauben et al. Pain. 2020. Vol. 161, no. 11. P. 2437–2445. URL: <u>https://doi.org/10.1097/j.pain.00000000002048</u> (date of access: 23.06.2022).
- 25. Bureau of primary health care | bureau of primary health care. Bureau of Primary Health Care | Bureau of Primary Health Care. URL: https://bphc.hrsa.gov/sites/default/files/bphc/datareporting/pdf/2021-uds-manual.pdf (date of access: 23.06.2022).
- Reimagining Virtual Care beyond COVID-19 ATA. ATA. URL: <u>https://www.americantelemed.org/blog/reimagining-virtual-care-beyond-covid-19/</u> (date of access: 23.06.2022).
- Digital health: transforming and extending the delivery of health services. WHO/Europe | Home. URL: <u>https://www.euro.who.int/en/health-topics/Health-systems/digital-health/news/news/2020/9/digital-health-transforming-and-extending-the-delivery-of-health-services</u> (date of access: 23.06.2022).

- Public health impact of digital health: reinventing the wheel | blogs | CDC. CDC Blogs | Blogs | CDC. URL: <u>https://blogs.cdc.gov/genom-ics/2021/01/15/public-health-impact-2/</u> (date of access: 23.06.2022).
- 29. Telehealth. Centers for Disease Control and Prevention. URL: <u>https://www.cdc.gov/coronavirus/2019-ncov/hcp/telehealth.html</u> (date of access: 23.06.2022).
- CMS guidance for remote patient monitoring (RPM). ICD10monitor. URL: <u>https://icd10monitor.com/cms-guidance-for-remote-patient-monitoring-rpm/</u> (date of access: 23.06.2022).
- 31. Eysenbach G. What is e-health? Journal of medical internet research. 2001. Vol. 3, no. 2. P. e20. URL: https://doi.org/10.2196/jmir.3.2.e20 (date of access: 23.06.2022).
- 32. Main difference between ehealth and mhealth | eztalks: business software reviews & how-to. *Business Software & Services Reviews & How-To* | *ezTalks*. URL: <u>https://eztalks.com/healthcare/main-difference-between-ehealth-and-mhealth.html</u> (date of access: 23.06.2022).
- Wernhart A., Gahbauer S., Haluza D. EHealth and telemedicine: practices and beliefs among healthcare professionals and medical students at a medical university. *Plos one*. 2019. Vol. 14, no. 2. P. e0213067. URL: <u>https://doi.org/10.1371/journal.pone.0213067</u> (date of access: 23.06.2022).
- Litvin A. A., Velychko V. Y., Kaverynskyi V. V. Tree-based semantic analysis method for natural language phrase to formal query conversion. *Radio electronics, computer science, control.* 2021. No. 2. P. 105–113. URL: <u>https://doi.org/10.15588/1607-3274-2021-2-11</u> (date of access: 23.06.2022).
- White Book on Physical and Rehabilitation Medicine (PRM) in Europe. Chapter 1. Definitions and concepts of PRM. European journal of physical and rehabilitation medicine. 2018. Vol. 54, no. 2. URL: <u>https://doi.org/10.23736/s1973-9087.18.05144-4</u> (date of access: 23.06.2022).
- Gladun V., Velychko V., Ivaskiv Y. 2008, Selfstructurized Systems. Information Theories & Applications. URL: <u>http://www.foibg.com/ijita/vol15/ijita15-1-p01.pdf</u> (date of access: 23.06.2022).
- 37. Chebanyuk O.V. An Approach of Text to Model Transformation of Software Models. In *Proceedings of the 13th International Conference* on Evaluation of Novel Approaches to Software Engineering (ENASE 2018), 432-439. DOI: https://doi.org/10.5220/0006804504320439
- 38. Bhowmik S., 2017. Cloud Computing. Cambridge University Press. URL: https://doi.org/10.1017/9781316941386 (date of access: 23.06.2022).
- GitHub jitsi/jitsi-meet: jitsi meet secure, simple and scalable video conferences that you use as a standalone app or embed in your web application. *GitHub*. URL: <u>https://github.com/jitsi/jitsi-meet</u> (date of access: 23.06.2022).
- GitHub malakhovks/docsim: ukrvectörēs an nlu-powered tool for knowledge discovery, classification, diagnostics and prediction. entities similarity tool. *GitHub*. URL: <u>https://github.com/malakhovks/docsim</u> (date of access: 23.06.2022).
- 41. VHealth. vHealth. URL: <u>https://vhealth.ai-service.ml/</u> (date of access: 23.06.2022).
- 42. Turney P.D., Pantel P., 2010. From frequency to meaning: Vector space models of semantics. *Journal of artificial intelligence research*. 37(1). p. 141-188. URL: <u>https://dl.acm.org/doi/10.5555/1861751.1861756</u> (date of access: 23.06.2022).
- Chebanyuk O.V, Palahin O.V, Markov K.K. Domain engineering approach of software requirements analysis In Proceedings of the 12th International Scientific and Practical Conference of Programming UkrPROG 2020, Kyiv, Ukraine, September 15-16, 2020. URL: http:// ceur-ws.org/Vol-2866/ceur_164-172_chebanuk16.pdf (date of access: 23.06.2022).

Received 18.07.2022

About the authors:

Palagin Oleksandr Vasylovych,

Doctor of Sciences, Academician of National Academy of Sciences of Ukraine, Deputy director of Glushkov Institute of Cybernetics, head of department 205 at Glushkov Institute of Cybernetics, 590 Ukrainian publications, 101 International publications, H-index: Google Scholar – 20, Scopus – 9, http://orcid.org/0000-0003-3223-1391.

Velychko Vitalii Yuriiovych, Doctor of Sciences, assistant professor, Senior researcher, 80 Ukrainian publications, 31 International publications, H-index: Google Scholar – 11, Scopus – 2, http://orcid.org/0000-0002-7155-9202.

Malakhov Kyrylo Serhiiovych, Research Fellow, 47 Ukrainian publications, 7 International publications, H-index: Google Scholar – 6, Scopus – 1, http://orcid.org/0000-0003-3223-9844.

Інформаційні системи

Semykopna Tetiana Viktorivna, Research fellow, 27 Ukrainian publications, 3 International publications, H-index: Google Scholar – 4, https://orcid.org/0000-0002-4116-0567.

Shchurov Oleksandr Serhiiovych, Junior research fellow, 11 Ukrainian publications, 4 International publications, H-index: Google Scholar – 4, Scopus – 1, http://orcid.org/0000-0002-0449-1295.

Place of work:

Glushkov Institute of Cybernetics of National Academy of Sciences of Ukraine, 40 Glushkov ave., Kyiv, Ukraine, 03187, tel.: (+38) (044) 526 3348 email: <u>palagin_a@ukr.net</u>

Прізвища та ініціали авторів і назва доповіді українською мовою:

О.В. Палагін, К.С. Малахов, В.Ю. Величко, Т.В. Семикопна, О.С. Щуров Система цифрового здоров'я: SMART-система телемедичного супроводження гібридних Е-реабілітаційних заходів

Прізвища та ініціали авторів і назва доповіді англійською мовою:

O.V. Palagin, K.S. Malakhov, V.Yu. Velychko, T.V. Semykopna, O.S. Shchurov Digital health systems: SMART-system for remote support of hybrid E-rehabilitation services and activities